USE-90002-A30160

Steamer Medium Rectangular Surface

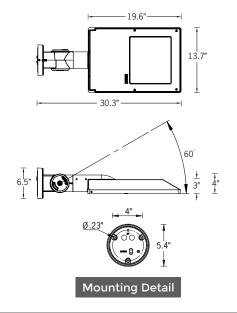






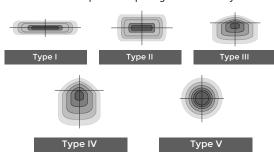


105w LED 14374 Lumens | 80w LED 10751 Lumens 50w LED 6844 Lumens | 29w LED 3969 Lumens IP66 • Suitable For Wet Locations IK08 • Impact Resistant (Vandal Resistant) Weight 22.2 lbs

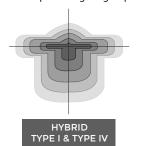




Ligman's micro Variable Optical System provides the ability to interchange, mix & rotate optics to provide specific light distributions for optimized spacing and uniformity.



The variable optic system allows for the designer to create hybrid distributions for precise lighting requirements.



Construction

Aluminum. Less than 0.1% copper content – Marine Grade 6060 extruded & LM6 Aluminum High Pressure die casting provides excellent mechanical strength , clean detailed product lines and excellent heat dissipation.

Pre paint

deoxidizing and etching as well as a zinc and nickel phosphate process before product painting.

Memory Retentive -Silicon Gasket

Provided with special injection molded "fit for purpose" long life high temperature memory retentive silicon gaskets.

Maintains the gaskets exact profile and seal over years of use and compression.

Thermal management

I M6 Aluminum is used for its excellent mechanical strength and thermal dissipation properties in low and high ambient temperatures. The superior thermal heat sink design by Ligman used in conjunction with the driver, controls thermals below critical temperature range to ensure maximum luminous flux output, as well as providing long LED service life and ensuring less than 10% lumen depreciation at 50,000

Surge Suppression
Standard 10kv surge suppressor provided with all fixtures.

BUG Rating B3 - U0 - G3

Finishing

All Ligman products go through an extensive finishing process that includes fettling to improve paint adherence.

UV Stabilized 4.9Mil thick powder coat paint and baked at 200 Deg C. This process ensures that Ligman products can withstand harsh environments. Rated for use in natatoriums.

<u>Inspired by Nature Finishes</u>

The Inspired by nature Finishing is a unique system of decorative powder coating. Our metal decoration process can easily transform the appearance of metal or aluminum product into a wood grain finish.

This patented technology enables the simulation of wood grain, and even marble or granite finish through the use of decorative powder coating.

The wood grain finish is so realistic that it's almost undistinguishable from real wood, even from a close visual inspection. The system of coating permeates the entire thickness of the coat and as a result, the coating cannot be removed by normal rubbing, chipping, or scratching.

After pre-treatment the prepared parts are powder coated with a specially formulated polyurethane powder. This powder provides protection against wear, abrasion, impact and corrosion and acts as the relief base color for the finalized metal

The component is then wrapped with a sheet of non-porous film with the selected decoration pattern printed on it using special high temperature inks.

This printed film transfer is vacuum-sealed to the surface for a complete thermo print and then transferred into a customized oven. The oven transforms the ink into different forms within the paint layer before it becomes solid. Finally, the film is removed, and a vivid timber look on aluminum remains

Wood grain coating can create beautiful wood-looking products of any sort. There are over 300 combinations of designs currently in use. Wood grains can be made with different colors, designs, etc.

Our powder coatings are certified for indoor and outdoor applications and are backed by a comprehensive warranty. These coatings rise to the highest conceivable standard of performance excellence and design innovation.

- Resistance to salt-acid room, accelerated aging
- Boiling water, lime and condensed water resistant
 Anti-Graffiti, Anti-Slip, Anti-Microbial, Anti-Scratch
- Super durable (UV resistant)

<u>Hardware</u> Provided Hardware is Marine grade 316 Stainless steel.

Anti Seize Screw Holes

Tapped holes are infused with a special anti seize compound designed to prevent seizure of threaded connections, due to electrolysis from heat, corrosive atmospheres and moisture

Crystal Clear Low Iron Glass Lens

Provided with tempered, impact resistant crystal clear low iron glass ensuring no green glass tinge.

Precise optic design provides exceptional light control and precise distribution of light.

<u>Lumen - Maintenance Life</u> L80 /B10 at 50,000 hours (This means that at least 90% of the LED still achieve 80% of their original flux)

Surface wall-mounted contemporary area lighting family. Modern and powerful high-end, optimum-quality area lighting projectors.

A slim wedge shaped, high pressure die-cast pole mounted area light with a variety of different light distributions to suit all lighting designer's requirements. This luminaire has been designed to provide excellent light distribution patterns using highly efficient LED packages and optics. The result is excellent spacing to mounting height ratios, with a uniform lighting layout that meets code requirements using less energy.

The Steamer can be utilized to suit specific light patterns using the asymmetrical type II, III, IV and ME optics, as well as variations of these for precise light distribution requirements. An example of this is using a combination of Type II & Type IV distribution optics inside the same fixture.

Type V distributions in medium, wide, very wide & extra wide are also available, please contact factory.

This luminaire complies to dark sky requirements when mounted in the horizontal position. Designed for lighting private roadways, car parks, exhibition areas, service stations and truck stops. Internal house side shields are available as an option.

Available with a selection of integral electronic and dimmable electronic drivers as well as a provision to install occcupancy sensors, as well as wireless lighting controls to integrate with building management systems. (WATT-ADJUST) This luminaire is provided with a programmable driver so that specific wattage requirements can be achieved. These settings are done at the factory during assembly.

To meet International Dark Sky criteria, 3000k or warmer LEDs must be selected and luminaire fix mounted (+/- 15° allowable to permit leveling).

Additional Options (Consult Factory For Pricing)





A31291 **Gantry Arm Wall Mount**

Bird Deterrent Spikes







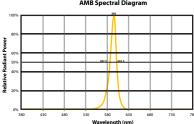
USE-90002-A30160

Steamer Medium Rectangular Surface





PROJECT DATE QUANTITY NOTE **TYPE** ORDERING EXAMPLE || USE - 90002 - 105w - T2 - W30 - 02 - 120/277v - A30160 - Options USE-90002 **LAMP BEAM** LED COLOR **FINISH COLOR VOLTAGE** M - Medium 30° W27 - 2700K 🧶 01 - BLACK RAL 9011 120/277v 105w LED - 14374lm W - Wide 57 W30 - 3000K 🥮 02 - DARK GREY RAL 7043 Other - Specify 80w LED - 10751lm EW - Extra Wide 105°x115° W35 - 3500K 03 - WHITE RAL 9003 50w LED - 6844lm W40 - 4000K 04 - METALLIC SILVER RAL 9006 29w LED - 3969lm T1 - Type I Distribution 05 - MATTE SILVER RAL 9006 WATT-ADJUST T2 - Type II Distribution (Factory programmed to specific wattage) T3 - Type III Distribution 06 - LIGMAN BRONZE T4 - Type IV Distribution 07 - CUSTOM RAL ME - Type ME Distribution **INSPIRED BY NATURE FINISHES** SW01 - OAK FINISH SW02 - WALNUT FINISH SW03- PINE FINISH **ADDITIONAL OPTIONS** DF - DOUGLAS FIR FINISH CW - CHERRY WOOD FINISH THERE IS AN ADDITIONAL COST FOR THESE FINISHES NAT - Natatorium Rated AMB - Turtle Friendly Amber LED NW - NATIONAL WALNUT FINISH DIM - 0-10v Dimming **BD** - Bird Detterent Spikes SU01 - CONCRETE FINISH OS - Occupancy Sensor A90991 - Zhaga Book 18 SU02 - SOFTSCAPE FINISH A31291 - Gantry Arm Wall Mount A90891 - NEMA 7 SU03 - STONE FINISH **SU04 - CORTEN FINISH** CITY OF FLAGSTAFF & TURTLE FRIENDLY COMPLIANT AMB Spectral Diagram




Narrow-Spectrum Amber LEDs

Peak wavelength between 585 & 595 nanometers and a full width of 50% power no greater than 15 nanometers.

More Custom Finishes Available Upon Request

Consult factory for pricing and lead times







Steamer Product Family



Steamer 1

- · USE-90002-SU-105w-14374lm
- USE-90002-SU-80w-10751lm
- USE-90002-SU-50w-6844lm
- USE-90002-SU-29w-3969lm



Steamer 11

- USE-90022-SU-105w-14374lm
- USE-90022-SU-80w-10751lm • USE-90022-SU-50w-6844lm
- USE-90022-SU-29w-3969lm



Steamer 1

- USE-90002-105w-14374lm
- USE-90002-80w-10751lm
- USE-90002-50w-6844lm
- · USE-90002-29w-3969lm



Steamer 11

A91360

- USE-90022-105w-14374lm
- USE-90022-80w-10751lm
- USE-90022-50w-6844lm
- USE-90022-29w-3969lm



Steamer 2

- USE-90012-SU-209w-28297lm
- USE-90012-SU-157w-21256lm
- USE-90012-SU-120w-16247lm
- USE-90012-SU-80w-10831lm · USE-90012-SU-29w-3926lm

Steamer 12

A91460

• USE-90032-SU-209w-28297lm

• USE-90032-SU-157w-21256lm

• USE-90032-SU-120w-16247lm

• USE-90032-SU-80w-10831lm

• USE-90032-SU-29w-3926lm



Steamer 2

- · USE-90012-209w-28297lm
- USE-90012-157w-21256lm
- USE-90012-120w-16247lm
- · USE-90012-80w-10831lm
- · USE-90012-29w-3926lm



Steamer 12

- USE-90032-209w-28297lm
- USE-90032-157w-21256lm
- USE-90032-120w-16247lm
- USE-90032-80w-10831lm
- USE-90032-29w-3926lm





