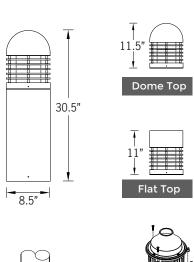
## **UDU-10217**

## Duomo 3 Bollard





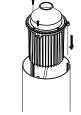
41w COB 390 Lumens IP65 • Suitable For Wet Locations IK08 • Impact Resistant (Vandal Resistant) Weight 23 lbs



Ø.6"

**Mounting Detail** 

Ø3.2'



river housing, prewired vith SO cord and vaterproof cable gland

## Construction

Aluminum
Less than 0.1% copper content – Marine Grade 6060 extruded & LM6 Aluminum High Pressure die casting provides excellent mechanical strength , clean detailed product lines and excellent heat dissipation.

### Pre paint

8 step degrease and phosphate process that includes deoxidizing and etching as well as a zinc and nickel phosphate process before product painting.

## Memory Retentive -Silicon Gasket

Provided with special injection molded "fit for purpose" long life high temperature memory retentive silicon gaskets.
Maintains the gaskets exact profile and seal over years of use and compression.

### Thermal management

I M6 Aluminum is used for its excellent mechanical strength and thermal dissipation properties in low and high ambient temperatures. The superior thermal heat sink design by Ligman used in conjunction with the driver, controls thermals below critical temperature range to ensure maximum luminous flux output, as well as providing long LED service life and ensuring less than 10% lumen depreciation at 50,000

<u>Surge Suppression</u> Standard 10kv surge suppressor provided with all fixtures.

## **BUG Rating**

### Finishing

All Ligman products go through an extensive finishing process that includes fettling to improve paint adherence

UV Stabilized 4.9Mil thick powder coat paint and baked at 200 Deg C. This process ensures that Ligman products can withstand harsh environments, Rated for use in natatoriums

### **Inspired by Nature Finishes**

The Inspired by nature Finishing is a unique system of decorative powder coating. Our metal decoration process can easily transform the appearance of metal or aluminum product into a wood grain finish.

This patented technology enables the simulation of wood grain, and even marble or granite finish through the use of decorative powder coating.

The wood grain finish is so realistic that it's almost undistinguishable from real wood, even from a close visual inspection. The system of coating permeates the entire thickness of the coat and as a result, the coating cannot be removed by normal rubbing, chipping, or scratching

## The Coating Process

After pre-treatment the prepared parts are powder coated with a specially formulated polyurethane powder. This powder provides protection against wear, abrasion, impact and corrosion and acts as the relief base color for the finalized metal

The component is then wrapped with a sheet of non-porous film with the selected decoration pattern printed on it using special high temperature inks.

This printed film transfer is vacuum-sealed to the surface for a complete thermo print and then transferred into a customized oven. The oven transforms the ink into different forms within the paint layer before it becomes solid. Finally, the film is removed, and a vivid timber look on aluminum remains

Wood grain coating can create beautiful wood-looking products of any sort. There are over 300 combinations of designs currently in use. Wood grains can be made with different colors, designs, etc.

Our powder coatings are certified for indoor and outdoor applications and are backed by a comprehensive warranty. These coatings rise to the highest conceivable standard of performance excellence and design innovation.

- Resistance to salt-acid room, accelerated aging
- Boiling water, lime and condensed water resistant
   Anti-Graffiti, Anti-Slip, Anti-Microbial, Anti-Scratch
- Super durable (UV resistant)

<u>Hardware</u> Provided Hardware is Marine grade 316 Stainless steel.

Anti Seize Screw Holes
Tapped holes are infused with a special anti seize compound designed to prevent seizure of threaded connections, due to electrolysis from heat, corrosive atmospheres and moisture

## Opal Borosilicate Glass Lens

Provided with opal borosilicate impact resistant glass.

Precise optic design provides exceptional light control and precise distribution of light. FD CRI > 80

<u>Lumen - Maintenance Life</u> L80 /B10 at 50,000 hours (This means that at least 90% of the LED still achieve 80% of their original flux)

## Compact, screened bollard fixtures. Residential-scale, providing soft downward and vertical illumination.

Duomo is a decorative bollard that is suitable for both modern and classic architecture. Ideal for creating visual guidance with exceptional visual comfort. This product was developed to complement the Duomo range of pillar lights, wall sconces and post tops. This sleek shape provides distinctive lighting effects by night and decorative urban effect during the day. Suitable for pedestrian precincts, building surrounds, shopping centers, squares and parks. The luminaire is provided with a opal borosilicate high impact glass lens that providing low glare vertical and horizontal illumination.

The Duomo Bollard comes standard with a unique waterproof internal driver housing compartment that is situated at the top of the pole to stop water and dust from entering the electrical components. This fixture is supplied completely wired with powercord and waterproof gland from the driver enclosure to the base of the bollard ensuring quick trouble-free installation. Custom bollard heights are available, please specify. Color temperature 2700K, 3000K, 3500K and 4000K. Custom wattages can be provided to suit customer and Title 24 requirements. (Specify total watts per fixture)

## Additional Options (Consult Factory For Pricing)



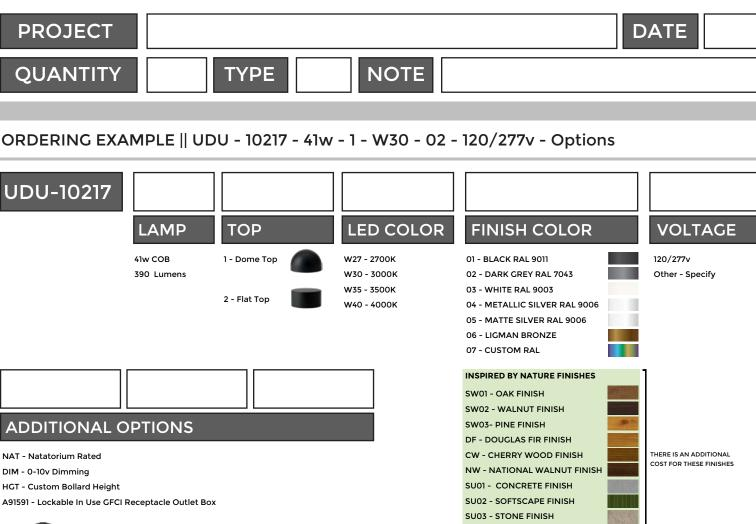
ockable In Use GFCI Receptacle Outlet Box



## **UDU-10217**

Duomo 3 Bollard





SU04 - CORTEN FINISH



## **More Custom Finishes Available Upon Request**

Consult factory for pricing and lead times







# **Duomo Product Family**



- UDU-10177-41w-742lm [ø6.3" 29.7"/28.9"]
- UDU-10187-41w-742lm [ø6.3" 41.7"/41"]
- UDU-70127-41w-742lm [ø6.3" 19"/18.2"]



- UDU-10197-41w-673lm [ø7.3" 31.1"/29.8"]
- UDU-10207-41w-673lm [ø7.3" 43.1"/41.8"]
- UDU-70137-41w-673Im [ø7.3" 20.4"/19.1"]



- UDU-10217 -41w-390lm [ø8.5" 30.5"/30"]
- UDU-10226-41w-390lm [ø8.5" 42.5"/42"]
- UDU-70147-41w-390lm [ø8.5" 19.8"/19.3"]



• UDU-20106-41w-1785lm



Duomo 5

• UDU-20226-41w-1785lm



Duomo 6

• UDU-30123-20w-1376lm



Duomo 7

• UDU-30136-41w-1785lm



Duomo 8

• UDU-30206-41w-1785lm



Duomo 12

• UDU-95036-41w-1785lm