

# VERTICAL SOLAR PV POLES

USOL-20061 3x140w





## Solar PV Pole 7 • Vertically Integrated Solar Panels



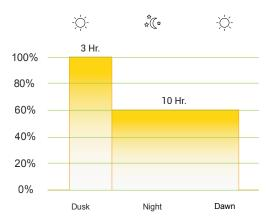
# Powder coated galvanized steel light column clad with hexagonal vertical solar PV panels Pole & luminaire features

- Solar modules consist of monocrystalline high-efficiency photovoltaic cells
- Lithium Iron Phosphate (LiFePO4) battery
- Dimming range 0-100%
- Different dimming scenarios are available: Step dimming, Dusk to dawn,

Five-stage night mode, Custom hours

- Optional integrated temperature & motion sensors
- Remote solar charger programmer can be ordered as an accessory

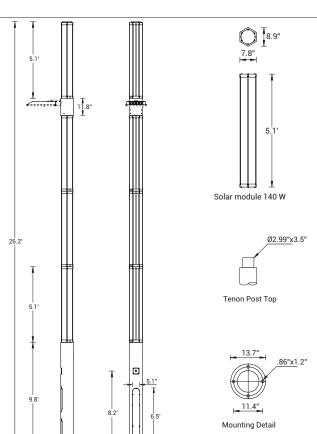
		20w Luminaire		30w Luminaire		40w Luminaire		60w Luminaire		80w Luminaire			
Product code	System	Solar module power	Battery 12V 16.5Ah	Luminaires operating 100%	Standard dimming								
Estimated run time for luminaire from fully charged batteries													
USOL-20061	24Vdc	3X140 W	8X16.5Ah	18.4 Hr.	26.5 Hr.	12.3 Hr.	17.7 Hr.	9.2 Hr.	13.3 Hr.	6.1 Hr.	8.8 Hr.	4.6 Hr.	6.6 Hr.



Time & dimming settings are set with the remote solar charger programmer

Solar module power	3x140 W		
Battery	12V 6x23Ah		
Pole Diameter	Ø8.5"		
	20 W (18-19 Hours)		
	30 W (12-13 Hours)		
Luminaires operating 100 %	40 W (9-10 Hours)		
	60 W (6-7Hours)		
	80 W (4-5 Hours)		
Tenon	2.99"		
Steel Pole Wall Thickness	.15"		
Height	26.2'		
Assembled Weight	630 lbs		

# Standard: 2 stage step-dimming, occupancy dimming and sensor.



The performance of Solar PV Systems is impossible to predict with certainty due to the variability in the amount of solar radiation (sunlight) from location to location and year to year

Ligman Lighting makes every effort to calculate the hours of luminaire operation based on the information provided – considering average recorded usable sunlight and weather patterns at the installation site's geographical location. It must be noted that the performance and functionality of each luminaire relies entirely on available sunlight at the installation location.

The installation area must be free from obstructions. For example, if the luminaire is installed in shaded areas with trees, buildings, or other objects, or in areas with extended overcast days that block sunlight, the power generation efficiency of the system will decrease and negatively impact the performance of the system.

Barriers that prevent sunlight from reaching the solar panels should be disclosed to Ligman at the time of design Based on the above criteria, Ligman cannot be held responsible for underperforming luminaires.

Luminaire options using 20w,30w,40w or 80w LEDs









## Solar PV Pole 7 • Vertically Integrated Solar Panels



#### Seamless vertical solar PV module integration

Seamless vertical integration is a clean efficient method to integrate solar photovoltaic technology into column lighting systems. Using this method, large flat solar panels are not fixed on top of the lighting column or system, but instead are placed around the lighting pole itself. This seamlessly integrates the technology aesthetically without compromising the efficiency, adding value to both designers and end users.

Vertical integration is more wind-resistant, reducing wind-loads and minimising the need for more expensive pole foundations. It also provides a reduced maintenance burden with the reduction of dirt build up on the photovoltaic surfaces requiring both less frequent and easier cleaning. The vertical wrap-around panels receive light more evenly and efficiently from the sun and sky during the course of daylight hours, even in darker climates and seasons.



#### 360° Full day charging

6 slim solar sections are fixed tightly onto a hexagon frame which ensures 50% of solar panel will face sunshine at any time of the day no onsite orientation is needed.



#### Modular installation

The cylindrical solar PV module is based an modular design concept for easy installation and maintenance.



#### Patented design

The cylindrical solar PV module is designed based on advanced concepts and manufactured to high standards. PCT pre-registration was processed in 180 countries to protect keymarkets.



#### **Design aesthetics**


The module system is the real answer to design aesthetics, providing a compact and fully integrated green energy solution to the pole.



#### Hidden compartment for batteries

The pole is supplied with a compartment and shelving to facilitate the installation of batteries and controller.

To simplify installation and maintenance the controller and batteries are installed in the base section of the pole and are hidden with a flush-mounted cover that follows the contour of the pole and secured with tamper-proof screws.





#### Strong wind resistance

The cylindrical design reduces the wind load area and each module is directly fastened to the pole by 12 screws for better wind resistance. Ideal for very windy regions.



#### Anti snow covering

Cylindrical solar PV modules are mounted vertically, preventing build up of snow and dirt. This ensures that enough power can be generated even in very snowy climates.



#### Easy to clean

Less dust will fall on the surface than on a regular solar panel. Maintenance workers can clean it easily standing on the ground with an extending low-pressure hose brush or spray cleaner. This results in higher work efficiency and reduced maintenance cost.

Model number	PV-140			
Maximum power	140 W			
Maximum power voltage	18V	36V		
Maximum power current	7.78A	3.89A		
Cell type	Mono - Crystalline			
Material	Aluminum + Tempered glass			
International protection standard rate	IP65			
Solar cell efficiency	>20.5%			
Operating temperature	-40°C ~ +80°C			
Rated life-time	>20 years			
Weight	61.3 lbs			
Warranty:				
Solar array & Ligman manufactured product	5 Years			
Charge Controller	3 Years			
Battery (Made in USA)	2000 Cycles. 5 year back-to-back manufacturer warranty			



#### Lithium Iron phosphate (LiFePO4) battery

- Using lithium iron phosphate cell technology, superior safety
- Thousands of cycles, 100% DOD, under normal conditions.
- Built-in automatic protection for over-charge, over discharge, over current and over temperature.
- Free of maintenance
- Internal cell balancing
- Lighter weight: About 40%  $\sim$  50% of the weight of a comparable lead acid battery
- Wider temperature range: -20°F ~ 120°F

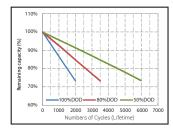


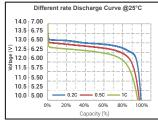
#### General specifications

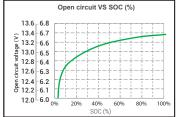
7.12" x 3.03" x 6.57"			
6.4lbs			
12 V 23 Ah 276 Wh			
23 Ampere Hours			
F12 Terminals. Bolt Size - M5			
Up to 80% capacity for 2,000 cycles in recommended conditions.			
-20°F min, +120°F max environmental operating temps. Avoid below 32°F			
24 A max continuous 60 A max 10-second pulse 9.0 V max discharge 11.0 V max recommended discharge			
15 A max			
Includes active BMS protection cirucit that handles cell balancing, lo voltage cutoff, high voltage cutoff, short circuit protection and temperature protection for increased performance and longer life.			

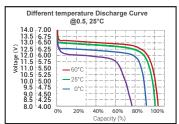
#### Test performance of liFe PO4 batteries

Different depth of discharge (DOD) discharge cycle life curve @ 25° C (77° F)



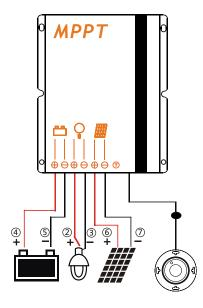








#### Solar charge controller





Innovative max power point tracking (MPPT) technology, tracking efficiency >99%



Dimming levels adapt to low voltage battery conditions



Full digital technology, high charge conversion efficiency up to 97%



Automatic recognition of system voltage



Full digital technology, high discharge conversion efficiency up to 96%



Motion detection option adapting dimming levels based on pedestrian needs



Precision constant current control supports from 50mA up to 100mA



External temperature sensor



5 timed dimming stages can be programmed from 0% to 100% dimming levels



IP67, Strong and durable aluminum housing



Remote control operation



Full automatic electronic protection

### Remote solar charger programmer

LIGMAN provides programmable charge controllers that can be set for any desired setting for dusk to dawn pole operation. With timers and/or sensor overrides as required.

Some typical algorithm examples are shown below:

#### Standard setting type:





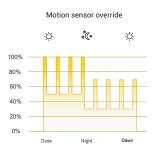
Effective programming distance - Up to 26'

A92291

#### Custom setting type option:






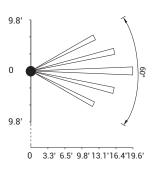




#### Motion sensor detection area



This product can be provided with an occupancy sensor so that in the event of the fixture being in a dim mode, the luminaire can be programmed to go to full brightness for a period of time if movement is detected.

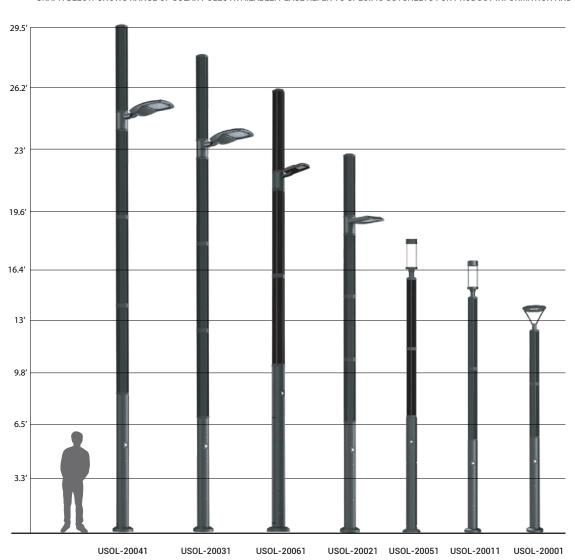




Sensor: Adjustable sensor Time: 10 sec. - 150 sec.

Sensitivity 60°

\* GRAPH BELOW SHOWS RANGE OF SOLAR POLES AVAILABLE. PLASE REFER TO SPECIFIC CUTSHEETS FOR PRODUCT INFORMATION AND DETAILS.







The solar calculations done by Ligman for project locations are subject to approval and have been made with information provided by others at time of request Ligman Lighting USA cannot be held responsible for product performance based on inadequate sunlight due to obstructions like structures/ Buildings, Trees /bushes, Hills and/or any other unforeseen environmental condition that may affect the performance of this product.

05 - MATTE SILVER RAL 9006 06 - LIGMAN BRONZE 07 - CUSTOM RAL

LIGMANUSA.COM | 503.645.0500 6.29.20